PRODUCT FAMILY DATA SHEET

Cree® PLCC4 1 in 1 SMD LED CLM2D-RCC/ACC

PRODUCT DESCRIPTION

CREE 🔶

SMD LEDs is packaged in the industry standard package. These LEDs have high reliability performance and are designed to work under a wide range of environmental conditions. This high reliability feature makes them ideally suited to be used under Architectural lighting application conditions

These LEDs are suited for channel letter,or Architectural lighting applications. Cree has been certified in accordance with ISO/ TS16949.

FEATURES

- Size (mm):3.2 x 2.8
- Color and Typical Dominant Wavelength: Red (619 - 624nm) Amber(584 - 596nm)
- Luminous Intensity (mcd) CLM2D-RCC:(2800 - 9000) CLM2D-ACC:(2800 - 9000)
- Moisture Sensitivity Level: 5a
- Lead-Free
- RoHS Compliant

• Light Strip

- Channel Letter
- Architectural Lighting
- Transportation Signage
- Signal and brake lights

Copyright © 2016 Cree, Inc. All rights reserved. The information in this document is subject to change without notice. Cree and the Cree logo are registered trademarks of Cree, Inc.





ABSOLUTE MAXIMUM RATINGS ($T_A = 25^{\circ}C$)

Items	Symbol	Absolute Max	kimum Rating	Unit		
		Red	Amber			
Forward Current	I _F	7	0	mA		
Peak Forward Current Note	I _{FP}	20	00	mA		
Reverse Voltage	V _R	5		V		
Power Dissipation	P _D	182		mW		
Operation Temperature	T _{opr}	-40 ~ +100		°C		
Storage Temperature	T_{stg}	-40 ~ +100		-40 ~ +100		°C
Junction Temperature	T,	110		110		°C
Junction/Ambient	R _{thja}	250		250		°C/W
Junction/Solder Point	R _{thus}	100		°C/W		
Electrostatic Discharge Classification(MIL-STD-883E)	ESD	С		Class 2		

Note: Pulse width ≤ 0.1 msec, duty $\leq 1/10$.

TYPICAL ELECTRICAL & OPTICAL CHARACTERISTICS (T_A = 25^{\circ}C)

Characteristics	Color	Symbol	Condition	Unit	Minimum	Typical	Maximum
	Red	V _F	$I_{F} = 20 \text{ mA}$	V		2.0	2.6
Forward Voltage	Amber	V _F	$I_{F} = 20 \text{ mA}$	V		2.1	2.6
Reverse Current	Red/Amber	I _R	$V_{R} = 5 V$	μΑ			10
Dominant Wavelength	Red	λ_{D}	$I_{F} = 20 \text{ mA}$	nm	619	621	624
	Amber	λ_{D}	I _F = 20 mA	nm	584	590	596
Luminous Intensity	Red	Iv	$I_{F} = 20 \text{ mA}$	mcd	2800	5000	
Luminous intensity	Amber	Iv	$I_{F} = 20 \text{ mA}$	mcd	2800	5200	

INTENSITY BIN LIMIT ($I_F = 20 \text{ mA}$)

Red		
Bin Code	Min. (mcd)	Max. (mcd)
Ya	2800	3550
Yb	3550	4500
ZO	4500	5600
A0	5600	7100
B0	7100	9000

Amber						
Bin Code	Min. (mcd)	Max. (mcd)				
Ya	2800	3550				
Yb	3550	4500				
Z0	4500	5600				
A0	5600	7100				
B0	7100	9000				

Tolerance of measurement of luminous intensity is $\pm 10\%$.

COLOR BIN LIMIT ($I_F = 20 \text{ mA}$)

Red		
Bin Code	Min. (nm)	Max. (nm)
RB	619	624

Amber						
Bin Code	Min. (nm)	Max. (nm)				
A2	584	587				
A3	587	590				
A4	590	593				
A5	593	596				

Tolerance of measurement of dominant wavelength is ± 1 nm.

ORDER CODE TABLE*

		Luminous Intensity (mcd)		Dominant Wavelength				Dealessa
Color	Color Kit Number	Min.	Max.	Color Bin	Min.(nm)	Color Bin	Max.(nm)	Package
Red	CLM2D-RCC-CYaB0BB3	2800	9000	RB	619	RB	624	Reel
Red	CLM2D-RCC-CYbB0BB3	3550	9000	RB	619	RB	624	Reel
Red	CLM2D-RCC-CZ0B0BB3	4500	9000	RB	619	RB	624	Reel

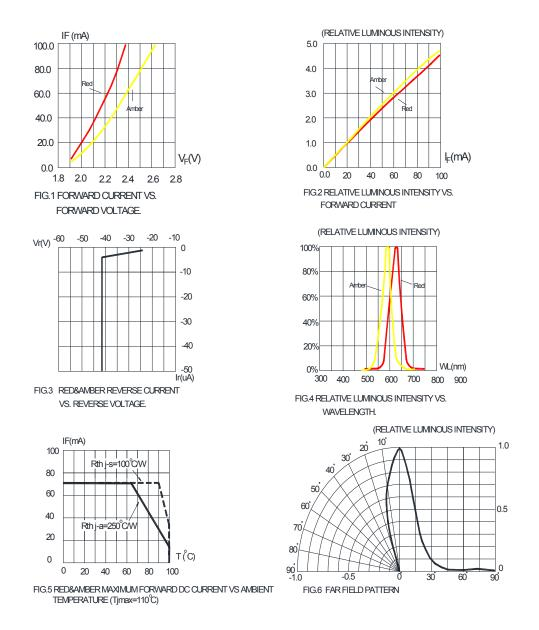
Color		Luminous Intensity (mcd)		Dominant Wavelength				Deskara
Color	Color Kit Number	Min.	Max.	Color Bin	Min.(nm)	Color Bin	Max.(nm)	Package
Amber	CLM2D-ACC-CYaB0253	2800	9000	A2	584	A5	596	Reel
Amber	CLM2D-ACC-CYbB0253	3550	9000	A2	584	A5	596	Reel
Amber	CLM2D-ACC-CZ0B0343	4500	9000	A3	587	A4	593	Reel

Notes:

- 1. The above kit numbers represent order codes that include multiple intensity-bin and color-bin codes. Only one intensity-bin code and one color-bin code will be shipped on each bulk. Single intensity-bin code and single color-bin codes will not be orderable.
- 2. Please refer to the "Cree LED Lamp Reliability Test Standards" document for reliability test conditions.
- 3. Please refer to the "Cree LED Lamp Soldering & Handling" document for information about how to use this LED product safely.



GRAPHS

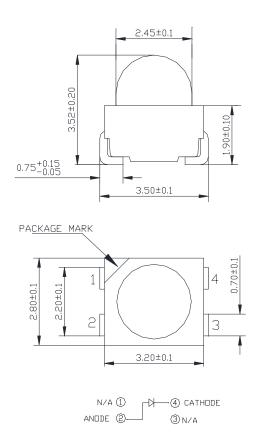


The above data are collected from statistical figures that do not necessarily correspond to the actual parameters of each single LED. Hence, these data will be changed without further notice.



MECHANICAL DIMENSIONS

All dimensions are in mm.



NOTES

RoHS Compliance

The levels of environmentally sensitive, persistent biologically toxic (PBT), persistent organic pollutants (POP), or otherwise restricted materials in this product are below the maximum concentration values (also referred to as the threshold limits) permitted for such substances, or are used in an exempted application, in accordance with EU Directive 2002/95/ EC on the restriction of the use of certain hazardous substances in electrical and electronic equipment (RoHS), as amended through April 21, 2006.

Vision Advisory Claim

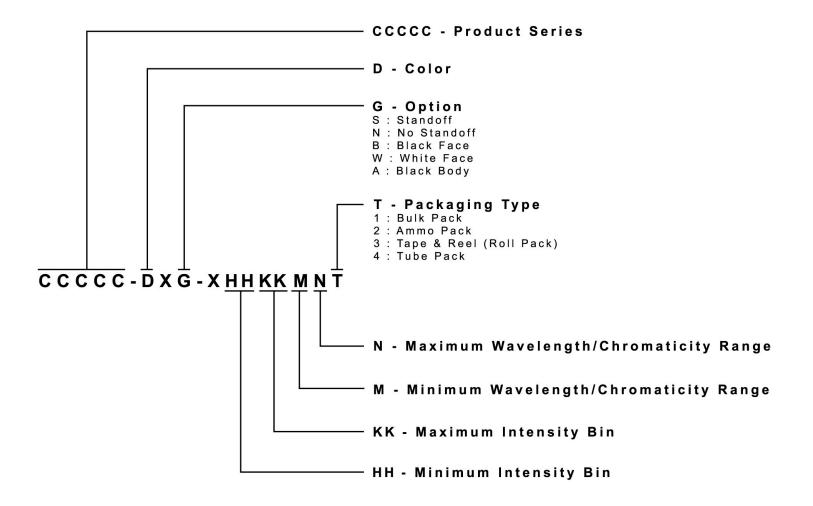
Users should be cautioned not to stare at the light of this LED product. The bright light can damage the eye.



KIT NUMBER SYSTEM

Cree LED lamps are tested and sorted into performance bins. A bin is specified by ranges of color, forward voltage, and brightness. Sorted LEDs are packaged for shipping in various convenient options. Please refer to the "Cree LED Lamp Packaging Standard" document for more information about shipping and packaging options.

Cree LEDs are sold by order codes in combinations of bins called kits. Order codes are configured in the following manner:





PACKAGING

- The boxes are not water resistant and they must be kept away from water and moisture.
- The LEDs are packed in cardboard boxes after packaging in normal or anti-electrostatic bags.
- Cardboard boxes will be used to protect the LEDs from mechanical shocks during transportation.
- The reel pack is applied in SMD LED.
- Max 2300 pcs per reel.

